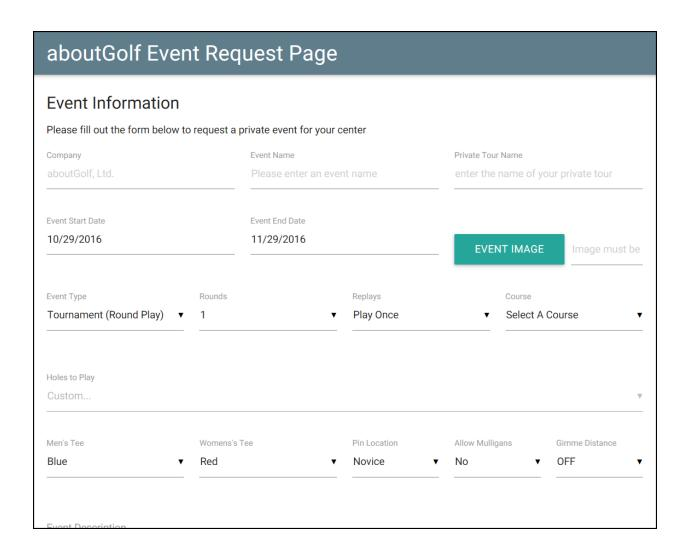
Private Event Request

Instructions

1300 Series



about Golf®

Contents

What is a Private Event?	. 3
How do I request a Private Event?	. 3
How long will it take to setup a Private Event?	. 3
What information will I need for my Private Event?	
Where will the images appear?	
Privacy Recommendation for aG Data	
What if I have a question?	

What is a Private Event?

A Private Event is an online competition available exclusively to members of your Indoor Golf Center. Online competitions can take the following forms:

- Closest to the Pin Contest
- Long Drive Contest
- Stroke Play Tournament

An event is available as part of your Private Tour found at the **Compete** \rightarrow **Online** menu in any of the simulators at your facility.

Private Events, and Private Tours, are available to Platinum Software and Services subscription holders.

How do I request a Private Event?

Step 1

Ensure you have already completed the Platinum Registration process for your Private Tour.

Step 2

Gather your information before going to the Event Request page. The table in the next section of this document summarizes the information you'll need along with specifications and guidelines.

Step 3

Go to the website, fill out the form, and submit your information for a Private Event.

http://platinum.aboutgolf.com/event/request.html

Step 4

An aboutGolf representative will contact you within one business days if there are any questions.

Step 5

Once the Private Event has been created, it will appear in the golf game under your Private Tour on the **Compete** \rightarrow **Online** page.

How long will it take to setup a Private Event?

Your information will be sent to aboutGolf immediately after submitting the data entered on the request form. You will be contacted within one business day if there are any questions regarding your registration. Registration will take less than two business days, including the registration of your event with each of your simulators and the online aG Data site.

What information will I need for my Private Event?

Item	Description	Notes
Event Information	•	
Company Name	Name of your company.	
Event Name	The event name will appear in the Golf	
	Game as well as in the aG Data website	
	and online Leaderboard.	
Private Tour Name	This is the Private Tour where your	Note you may have multiple tours at
	Private Event will appear. Your Private	your facility. This event will only
	Tour names are specified during the	appear in the one Private Tour you
	Platinum Registration.	specify here.
Event Start Date	First day of the event.	Event participation can begin on this
		date. Central Standard Time.
Event End Date	Last day of the event	This is the last day that participation
		can occur on this event. Central
		Standard Time.
Event Image	200 X 100 pixel PNG or JPG image	Displayed in the golf game and on the
	(resolution must be exact)	Compete tab of the aG Data site.
	Event Images are optional.	Simple iconic images may provide the
		best results.
		Samples include:
		•
		L ongest
		1
		Drive
		Drive Closest to the Pin
		Closest to
		the Pin
		Stualsa
		▶ Stroke
		1 Play
		1 · I lay
Event Type	1. Closest to the Pin	Round Play scoring is Stroke Play
	2. Long Drive	
	3. Tournament (Round Play)	
Rounds	Only available if you are creating a	

about Golf®

	Tournament (Dound Dlay) Classet to the	
	Tournament (Round Play). Closest to the	
	Pin and Long Drive events will not have	
D 1	Rounds specified.	
Replays	The number of shots for Closest to the Pin	
	or Long Drive contests. This does not	
	apply to Tournament (Round Play).	N
Course	Select the course	Note that you must have the course
		installed and licensed for each
		simulator in order for that simulator to
		participate in the event.
Holes to Play	Select only a single hole for Closest to the	
	Pin or Long Drive events. Tournaments	
	(Round Play) can have 1 to 18 holes	
	selected.	
Men's Tee		
Women's Tee		
Pin Location	Each hole has three pin locations.	
	Novice, Intermediate, and Advanced.	
Allow Mulligans		
Gimme Distance	3, 6, 9, or 12 feet.	Gimme distance only applies to
		Tournament (Round Play). It does not
		apply to Closest to the Pin or Long
		Drive events.
Event Description	Your description will appear in the game	
-	when the player selects on the Private	
	Event.	
Event Prizes		
(Optional)		
Image	Upload a PNG or JPG image for display	
C	as the prize on the aG Data Compete	
	Leaderboards.	
Prize Title	Brief Title for the prize	
Prize Link/URL	Optional URL for launch of a webpage if	
	the user selects on the image of the prize.	
Description of prize	Extended text description of the prize.	
Contact Information	<u> </u>	
Contact Name	Name of the principal contact at your	
-	company to facilitate registration.	
Contact Email	1 . 7	
Contact Phone number		
Contact I none number		

Where will the images appear?

In the Golf Game

Your customers select **Compete** → **Online** to see the available Tours.



Available tours will include public tours offered by aboutGolf as well as your Private Tours. Your Private Tours will only appear in your simulators.

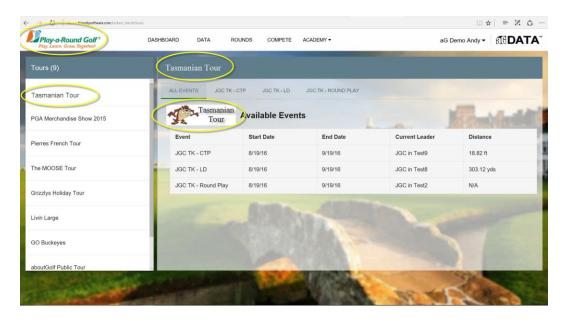


Each Private tour has one or more private events. Private events are established by submitting your request on the Event Request Page.

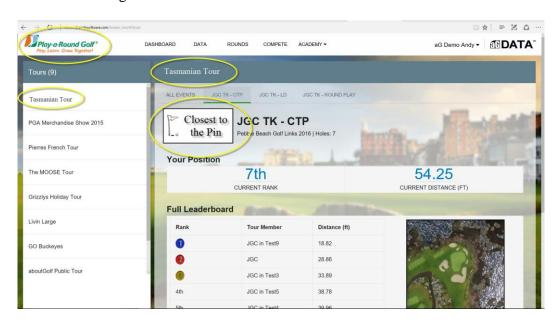


On the aG Data website

Your Private Tour and Private events will appear on the Compete page of the aG Data site. You will have multiple private tours appearing in the panel to the left and each tour will have multiple events summarized in the table appearing to the right.



Selecting a Private Event tab will display the leaderboard and details of that Private event. Remember, your customer has logged in to this website, so the content is personalized for them. They will see their specific leaderboard ranking for their events.



Privacy Recommendation for aG Data

As a Platinum Subscription holder, your clients will have exclusive access to the aG Data website complete with your branding and logo.

aboutGolf strongly recommends disabling the browser feature that offers to save login information. This should be done on all browsers used on your simulator computers. aboutGolf computers come configured with Internet Explorer and Microsoft Edge. Some simulator owners may have changed the browser preference to other solutions, such as Chrome or Firefox.

Why is this important?

Most internet browsers offer the ability to save your id and password when entering via a login screen. Your customer may inadvertently agree to have their id and password saved. With a private computer or a private simulator this is considered a convenience. However, for a public computer where many customers use the browser this can be a privacy risk.

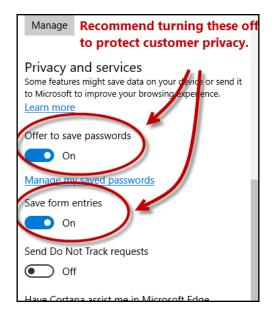
If your browser saves the login information, a customer with a similar name may see a list of names appear as part of the auto-complete feature. If they then select one of the previously saved names, the browser will automatically retrieve and auto-fill their password. Without having to know your password, this person could inadvertently login and have access to your account.

How do I disable it?

For most browsers, you can disable this feature by going to the Privacy section of your browser Settings, as shown below.

Microsoft Edge

Select **Settings** → **View Advanced Settings** and then uncheck the following options:



Internet Explorer

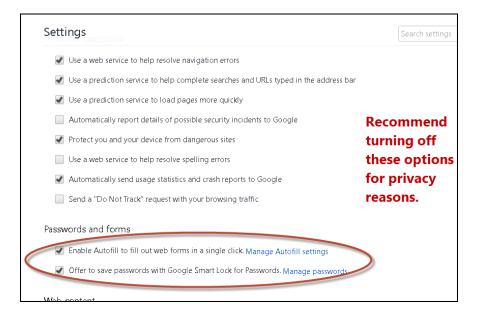
Select Settings → Internet Options → Content → AutoComplete Settings

and then uncheck User names and passwords on forms



Chrome

Select Settings → Show Advanced Settings



What if I have a question?

Please contact the aboutGolf **Platinum Technical Support** line at 419-460-2791.